

**JADUAL 2.1: BILANGAN TERNAKAN RUMINAN DAN BABI, SEMENANJUNG MALAYSIA, 2022**

*Table 2.1: Number of Ruminant and Swine, Peninsular Malaysia, 2022*

<b>NEGERI</b> <i>State</i>	<b>KERBAU</b> <i>Buffalo</i>	<b>LEMBU PEDAGING</b> <i>Beef Cattle</i>	<b>LEMBU TENUSU</b> <i>Dairy Cattle</i>	<b>JUMLAH LEMBU</b> <i>Total Cattle Population</i>	<b>KAMBING</b> <i>Goat</i>	<b>BEBIRI</b> <i>Sheep</i>	<b>BABI</b> <i>Swine</i>
<b>Perlis</b>	54	5,968	5	<b>5,973</b>	7,889	6,406	-
<b>Kedah</b>	4,251	48,416	2,160	<b>50,576</b>	55,203	10,878	2,188
<b>P. Pinang</b>	867	11,106	842	<b>11,948</b>	10,953	4,322	267,348
<b>Perak</b>	7,324	60,273	4,672	<b>64,945</b>	18,392	3,346	508,786
<b>Selangor</b>	2,798	30,736	4,159	<b>34,895</b>	31,228	10,207	265,739
<b>N. Sembilan</b>	2,676	42,527	3,475	<b>46,002</b>	16,412	17,232	930
<b>Melaka</b>	2,563	22,474	2,991	<b>25,465</b>	9,619	10,988	-
<b>Johor</b>	4,503	99,300	8,499	<b>107,799</b>	38,458	20,251	207,912
<b>Pahang</b>	14,115	144,631	4,431	<b>149,062</b>	39,696	18,319	-
<b>Terengganu</b>	7,075	95,394	25	<b>95,419</b>	37,531	9,293	-
<b>Kelantan</b>	3,995	75,510	210	<b>75,720</b>	32,596	23,253	-
<b>W.P Kuala Lumpur</b>	-	-	-	-	50	-	-
<b>JUMLAH</b> <i>Total</i>							
<b>2022</b>	<b>50,221</b>	<b>636,335</b>	<b>31,469</b>	<b>667,804</b>	<b>298,027</b>	<b>134,495</b>	<b>1,252,903</b>
<b>2021</b>	<b>49,259</b>	<b>615,104</b>	<b>35,978</b>	<b>651,082</b>	<b>284,640</b>	<b>132,980</b>	<b>1,379,694</b>
<b>% Tambah/(Susut)</b> <i>% Increase/(Decrease)</i>	2.0	3.5	(12.5)	2.6	4.7	1.1	(9.2)

**JADUAL 2.2: SIRI MASA BILANGAN TERNAKAN RUMINAN DAN BABI, SEMENANJUNG MALAYSIA, 2013-2022**

*Table 2.2: Time Series Number of Ruminant and Swine, Peninsular Malaysia, 2013-2022*

<b>TAHUN</b> <i>Year</i>	<b>KERBAU</b> <i>Buffalo</i>	<b>LEMBU</b> <b>PEDAGING</b> <i>Beef Cattle</i>	<b>LEMBU</b> <b>TENUSU</b> <i>Dairy Cattle</i>	<b>JUMLAH</b> <b>TERNAKAN LEMBU</b> <i>Total Cattle Population</i>	<b>KAMBING</b> <i>Goat</i>	<b>BEBIRI</b> <i>Sheep</i>	<b>BABI</b> <i>Swine</i>
<b>2013</b>	64,218	635,723	32,146	<b>667,869</b>	368,774	137,718	1,425,310
<b>2014</b>	61,687	629,203	33,615	<b>662,818</b>	363,768	138,127	1,425,371
<b>2015</b>	60,198	626,694	34,311	<b>661,005</b>	364,946	142,153	1,413,597
<b>2016</b>	59,740	621,074	33,528	<b>654,602</b>	350,370	134,057	1,370,763
<b>2017</b>	54,632	587,695	32,826	<b>620,521</b>	318,032	126,161	1,412,737
<b>2018</b>	48,195	556,747	32,366	<b>589,113</b>	289,361	122,205	1,448,122
<b>2019</b>	47,652	546,693	34,874	<b>581,567</b>	256,159	117,921	1,468,788
<b>2020</b>	45,183	601,688	30,581	<b>632,269</b>	275,184	121,061	1,450,272
<b>2021</b>	49,259	615,104	35,978	<b>651,082</b>	284,640	132,980	1,379,694
<b>2022</b>	50,221	636,335	31,469	<b>667,804</b>	298,027	134,495	1,252,903

**JADUAL 2.3: SIRI MASA BILANGAN TERNAKAN KERBAU DAN LEMBU MENGIKUT BAKA, SEMENANJUNG MALAYSIA, 2013-2022**

*Table 2.3: Time Series Number of Buffalo and Cattle By Breed, Peninsular Malaysia, 2013-2022*

TAHUN Year	KERBAU <i>Buffalo</i>		JUMLAH <i>Total</i>	LEMBU PEDAGING <i>Beef Cattle</i>		JUMLAH <i>Total</i>	LEMBU TENUSU <i>Dairy Cattle</i>		JUMLAH <i>Total</i>
	SAWAH <i>Swamp</i>	MURRAH <i>Murrah</i>		*	KACUKAN DAGING <i>Cross Bred Cattle</i>		**	KACUKAN TENUSU <i>Cross Bred Dairy Cattle</i>	
				LEMBU KK <i>KK Cattle</i>	LEMBU LID <i>LID Cattle</i>				
2013	62,471	1,747	<b>64,218</b>	401,813	233,910	<b>635,723</b>	3,462	28,684	<b>32,146</b>
2014	59,973	1,714	<b>61,687</b>	394,122	235,081	<b>629,203</b>	3,521	30,094	<b>33,615</b>
2015	55,693	4,505	<b>60,198</b>	406,110	220,584	<b>626,694</b>	3,455	30,856	<b>34,311</b>
2016	55,153	4,587	<b>59,740</b>	418,964	202,110	<b>621,074</b>	3,527	30,001	<b>33,528</b>
2017	51,211	3,421	<b>54,632</b>	373,513	214,182	<b>587,695</b>	3,527	30,001	<b>33,528</b>
2018	46,624	1,571	<b>48,195</b>	331,370	225,377	<b>556,747</b>	558	31,808	<b>32,366</b>
2019	45,356	2,296	<b>47,652</b>	316,596	230,097	<b>546,693</b>	473	34,401	<b>34,874</b>
2020	37,956	7,227	<b>45,183</b>	323,757	277,931	<b>601,688</b>	245	30,336	<b>30,581</b>
2021	41,072	8,187	<b>49,259</b>	353,567	261,837	<b>615,404</b>	-	35,978	<b>35,978</b>
2022	41,735	8,487	<b>50,221</b>	245,161	391,174	<b>636,335</b>	-	31,469	<b>31,469</b>

\* Kacukan KK (Kedah-Kelantan) atau lebih daripada 50% baka pedaging

\* KK (Kedah-Kelantan) crossbred with 50% or more exotic blood.

\*\* Kacukan LID (Local Indian Dairy) atau lebih daripada 50% baka tenusu

\*\* LID (Local Indian Dairy) crossbred with 50% or more exotic blood.

**JADUAL 2.4: BILANGAN TERNAKAN RUMINAN DAN BABI - PERATUS PERUBAHAN BAGI TAHUN 2022 BERBANDING TAHUN 2021, SEMENANJUNG MALAYSIA**

*Table 2.4: Number of Ruminant and Swine - Percentage Change Between 2022 and 2021, Peninsular Malaysia*

NEGERI <i>State</i>	KERBAU <i>Buffalo</i>			LEMBU PEDAGING <i>Beef Cattle</i>			LEMBU TENUSU <i>Dairy Cattle</i>			KAMBING <i>Goat</i>			BEBIRI <i>Sheep</i>			BABI <i>Swine</i>		
	2021	2022	%	2021	2022	%	2021	2022	%	2021	2022	%	2021	2022	%	2021	2022	%
<b>Perlis</b>	42	54	28.6	3,879	5,968	53.9	25	5	(80.0)	4,407	7,889	79.0	4,555	6,406	40.6	-	-	-
<b>Kedah</b>	4,500	4,251	(5.5)	51,082	48,416	(5.2)	1,929	2,160	12.0	50,849	55,203	8.6	13,878	10,878	(21.6)	2,188	2,188	0.0
<b>P. Pinang</b>	1,036	867	(16.3)	11,224	11,106	(1.1)	948	842	(11.2)	10,190	10,953	7.5	4,434	4,322	(2.5)	341,895	267,348	(21.8)
<b>Perak</b>	7,379	7,324	(0.8)	51,825	60,273	16.3	3,883	4,672	20.3	18,569	18,392	(1.0)	3,204	3,346	4.4	562,288	508,786	(9.5)
<b>Selangor</b>	2,799	2,798	(0.0)	34,646	30,736	(11.3)	4,249	4,159	(2.1)	30,253	31,228	3.2	12,088	10,207	(15.6)	213,446	265,739	24.50
<b>N. Sembilan</b>	2,535	2,676	5.6	41,285	42,527	3.0	3,201	3,475	8.6	16,316	16,412	0.6	16,506	17,232	4.4	521	930	78.5
<b>Melaka</b>	2,559	2,563	0.2	22,991	22,474	(2.2)	3,104	2,991	(3.6)	10,461	9,619	(8.0)	7,871	10,988	39.6	42,662	-	-
<b>Johor</b>	3,936	4,503	14.4	93,510	99,300	6.2	10,426	8,499	(18.5)	35,731	38,458	7.6	18,135	20,251	11.7	283,800	207,912	(26.7)
<b>Pahang</b>	14,018	14,115	0.7	142,501	144,631	1.5	7,953	4,431	(44.3)	40,649	39,696	(2.3)	20,996	18,319	(12.8)	3,472	-	-
<b>Terengganu</b>	6,378	7,075	10.9	85,106	95,394	12.1	57	25	(56.1)	33,874	37,531	10.8	7,579	9,293	22.6	-	-	-
<b>Kelantan</b>	4,077	3,995	(2.0)	77,051	75,510	(2.0)	203	210	3.4	33,261	32,596	(2.0)	23,728	23,253	(2.0)	-	-	-
<b>W.P KL</b>	-	-	-	4	-	-	-	-	-	-	-	-	-	-	-	-	-	-
<b>JUMLAH <i>Total</i></b>	<b>49,259</b>	<b>50,221</b>	<b>2.0</b>	<b>615,104</b>	<b>636,335</b>	<b>3.5</b>	<b>35,978</b>	<b>31,469</b>	<b>-12.5</b>	<b>284,559</b>	<b>297,977</b>	<b>4.7</b>	<b>132,974</b>	<b>134,495</b>	<b>1.1</b>	<b>1,450,272</b>	<b>1,252,903</b>	<b>-13.6</b>

**JADUAL 2.5: BILANGAN TERNAKAN KERBAU MENGIKUT BAKA, JANTINA DAN UMUR, SEMENANJUNG MALAYSIA, 2022**

*Table 2.5: Number of Buffalo By Breed, Sex and Age, Peninsular Malaysia 2022*

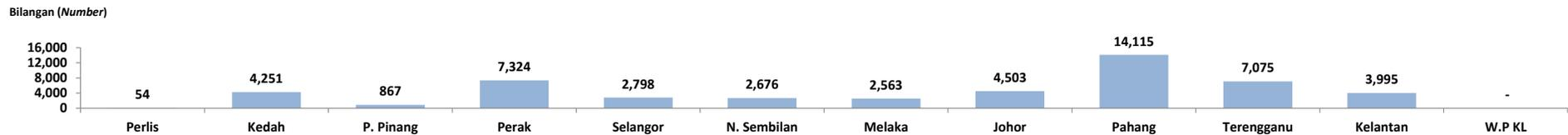
NEGERI State	S A W A H Swamp						JUMLAH Total	M U R R A H Murrah						JUMLAH Total	JUMLAH TERNAKAN KERBAU Total Buffalo Population		
	JANTAN Male			BETINA Female				JANTAN Male			BETINA Female				JANTAN Male	BETINA Female	JUMLAH Total
	<1 thn	1-2 thn	>2 thn	<1 thn	1-2 thn	>2 thn		<1 thn	1-2 thn	>2 thn	<1 thn	1-2 thn	>2 thn				
Perlis	8	6	12	9	5	14	54	-	-	-	-	-	-	-	26	28	54
Kedah	432	703	461	445	594	1,102	3,737	59	60	60	65	96	174	514	1,775	2,476	4,251
P. Pinang	14	100	182	30	104	208	638	17	71	8	21	24	88	229	392	475	867
Perak	454	516	409	566	1,311	3,363	6,619	145	140	29	78	117	196	705	1,693	5,631	7,324
Selangor	67	531	253	63	708	1,176	2,798	-	-	-	-	-	-	-	851	1,947	2,798
N. Sembilan	280	316	165	374	387	586	2,108	36	53	48	93	127	211	568	898	1,778	2,676
Melaka	177	366	382	239	466	933	2,563	-	-	-	-	-	-	-	925	1,638	2,563
Johor	379	431	502	483	607	1,678	4,080	33	41	56	94	63	136	423	1,442	3,061	4,503
Pahang	1,232	1,518	1,542	1,816	2,908	4,704	13,720	22	56	43	46	83	145	395	4,413	9,702	14,115
Terengganu	844	768	844	708	767	1,487	5,418	1,657	-	-	-	-	-	1,657	4,113	2,962	7,075
Kelantan	-	-	-	-	-	-	-	524	667	616	560	762	867	3,995	1,807	2,189	3,995
W.P KL	-	-	-	-	-	-	-	-	-	-	-	-	-	-	-	-	-
<b>JUMLAH Total</b>	<b>3,887</b>	<b>5,255</b>	<b>4,752</b>	<b>4,733</b>	<b>7,857</b>	<b>15,251</b>	<b>41,735</b>	<b>2,492</b>	<b>1,088</b>	<b>861</b>	<b>957</b>	<b>1,273</b>	<b>1,817</b>	<b>8,487</b>	<b>18,335</b>	<b>31,886</b>	<b>50,221</b>

< : kurang daripada (less than)

> : lebih daripada (greater than)

thn : tahun (year)

**S. Malaysia : Bilangan Ternakan Kerbau Mengikut Negeri, 2022**  
*P. Malaysia : Number of Buffalo By State, 2022*



**JADUAL 2.6: BILANGAN TERNAKAN LEMBU PEDAGING MENGIKUT BAKA, JANTINA DAN UMUR, SEMENANJUNG MALAYSIA, 2022**

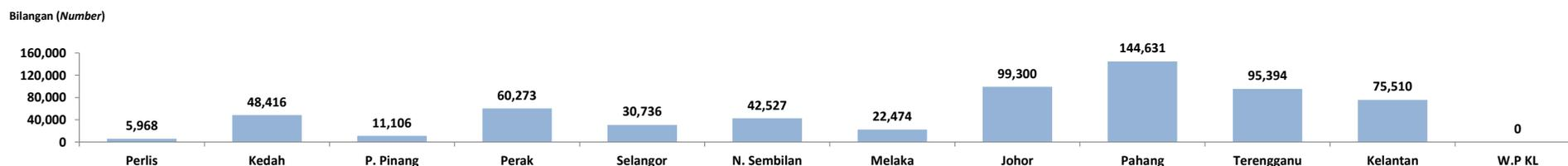
Table 2.6: Number of Beef Cattle By Breed, Sex and Age, Peninsular Malaysia 2022

NEGERI State	LEMBU KK KK Cattle						JUMLAH Total	LEMBU KACUKAN DAGING * Cross Bred Cattle						JUMLAH Total	JUMLAH LEMBU PEDAGING Total Beef Cattle Population		
	JANTAN Male			BETINA Female				JANTAN Male			BETINA Female				JANTAN Male	BETINA Female	JUMLAH Total
	<1 thn	1-2 thn	>2 thn	<1 thn	1-2 thn	>2 thn		<1 thn	1-2 thn	>2 thn	<1 thn	1-2 thn	>2 thn				
Perlis	-	-	-	-	-	-	-	631	917	453	881	1,125	1,961	<b>5,968</b>	2,001	3,967	<b>5,968</b>
Kedah	2,598	3,082	3,457	2,417	3,082	9,368	<b>24,004</b>	1,428	2,158	1,490	1,873	2,660	14,803	<b>24,412</b>	14,213	34,203	<b>48,416</b>
P. Pinang	627	1,094	997	838	1,075	798	<b>5,429</b>	502	927	566	612	1,131	1,939	<b>5,677</b>	4,713	6,393	<b>11,106</b>
Perak	1,496	1,617	1,333	2,025	1,869	6,969	<b>15,309</b>	4,522	6,148	3,893	5,239	8,437	16,725	<b>44,964</b>	19,009	41,264	<b>60,273</b>
Selangor	-	-	-	-	-	-	-	72	3,987	9,568	-	3,894	13,215	<b>30,736</b>	13,627	17,109	<b>30,736</b>
N. Sembilan	1,326	1,495	615	1,626	2,169	2,266	<b>9,497</b>	4,248	4,222	2,848	5,026	6,433	10,253	<b>33,030</b>	14,754	27,773	<b>42,527</b>
Melaka	44	204	113	42	73	272	<b>748</b>	1,061	6,980	3,733	1,213	2,860	5,879	<b>21,726</b>	12,135	10,339	<b>22,474</b>
Johor	380	707	980	406	555	993	<b>4,021</b>	7,773	10,656	11,921	10,658	12,725	41,546	<b>95,279</b>	32,417	66,883	<b>99,300</b>
Pahang	6,793	9,644	6,788	9,482	15,150	29,417	<b>77,274</b>	7,793	8,520	7,427	8,495	12,898	22,224	<b>67,357</b>	46,965	97,666	<b>144,631</b>
Terengganu	5,220	5,155	7,797	6,412	5,517	11,741	<b>41,842</b>	4,298	14,049	30,674	1,134	1,210	2,187	<b>53,552</b>	67,193	28,201	<b>95,394</b>
Kelantan	8,784	10,904	9,187	9,666	13,865	14,631	<b>67,037</b>	1,096	1,677	1,251	1,055	1,803	1,591	<b>8,473</b>	32,899	42,611	<b>75,510</b>
W.P KL	-	-	-	-	-	-	-	-	-	-	-	-	-	-	-	-	-
<b>JUMLAH Total</b>	<b>27,268</b>	<b>33,902</b>	<b>31,267</b>	<b>32,914</b>	<b>43,355</b>	<b>76,455</b>	<b>245,161</b>	<b>33,424</b>	<b>60,241</b>	<b>73,824</b>	<b>36,186</b>	<b>55,176</b>	<b>132,323</b>	<b>391,174</b>	<b>259,926</b>	<b>376,409</b>	<b>636,335</b>

< : kurang daripada (less than)  
> : lebih daripada (greater than)

\* Kacukan KK (Kedah-Kelantan) atau lebih daripada 50% baka pedaging  
\* KK (Kedah-Kelantan) crossbred with 50% or more exotic blood.

S. Malaysia : Bilangan Ternakan Lembu Pedaging Mengikut Negeri, 2022  
P. Malaysia : Number of Beef Cattle By State, 2022



**JADUAL 2.7: BILANGAN TERNAKAN LEMBU TENUSU MENGIKUT BAKA, JANTINA DAN UMUR, SEMENANJUNG MALAYSIA, 2022**

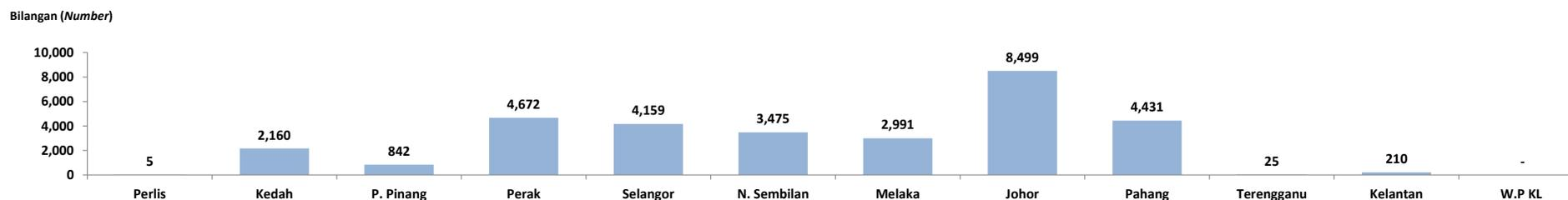
*Table 2.7: Number of Dairy Cattle By Breed, Sex and Age, Peninsular Malaysia 2022*

NEGERI State	LEMBU LID L I D Cattle						LEMBU KACUKAN TENUSU * Cross Bred Dairy Cattle						JUMLAH LEMBU TENUSU Total Dairy Cattle Population				
	JANTAN Male			BETINA Female			JUMLAH Total	JANTAN Male			BETINA Female			JUMLAH Total	JANTAN Male	BETINA Female	JUMLAH Total
	<1 thn	1-2 thn	>2 thn	<1 thn	1-2 thn	>2 thn		<1 thn	1-2 thn	>2 thn	<1 thn	1-2 thn	>2 thn				
Perlis	-	-	-	-	-	-	-	-	-	-	3	-	2	5	-	5	5
Kedah	-	-	-	-	-	-	238	123	79	385	306	1,029	2,160	440	1,720	2,160	
P. Pinang	-	-	-	-	-	-	66	72	47	87	137	433	842	185	657	842	
Perak	-	-	-	-	-	-	717	214	130	719	492	2,400	4,672	1,061	3,611	4,672	
Selangor	-	-	-	-	-	-	581	269	99	601	502	2,107	4,159	949	3,210	4,159	
N. Sembilan	-	-	-	-	-	-	307	131	75	410	466	2,086	3,475	513	2,962	3,475	
Melaka	-	-	-	-	-	-	452	174	82	452	391	1,440	2,991	708	2,283	2,991	
Johor	-	-	-	-	-	-	917	584	154	1,174	1,751	3,919	8,499	1,655	6,844	8,499	
Pahang	-	-	-	-	-	-	271	368	68	297	1,403	2,024	4,431	707	3,724	4,431	
Terengganu	-	-	-	-	-	-	2	4	-	6	-	13	25	6	19	25	
Kelantan	-	-	-	-	-	-	29	7	5	26	22	121	210	41	169	210	
W.P KL	-	-	-	-	-	-	-	-	-	-	-	-	-	-	-	-	
<b>JUMLAH Total</b>	-	-	-	-	-	-	3,580	1,946	739	4,160	5,470	15,574	31,469	6,265	25,204	31,469	

< : kurang daripada (*less than*)  
> : lebih daripada (*greater than*)

\* Kacukan LID (Local Indian Dairy) atau lebih daripada 50% baka tenusu  
\* LID (Local Indian Dairy) crossbred with 50% or more exotic blood.

**S. Malaysia : Bilangan Ternakan Lembu Tenusu Mengikut Negeri, 2022**  
*P. Malaysia : Number of Dairy Cattle By State, 2022*



**JADUAL 2.8: BILANGAN TERNAKAN KAMBING MENGIKUT JANTINA DAN UMUR, SEMENANJUNG MALAYSIA, 2022**

*Table 2.8: Number of Goat By Sex and Age, Peninsular Malaysia 2022*

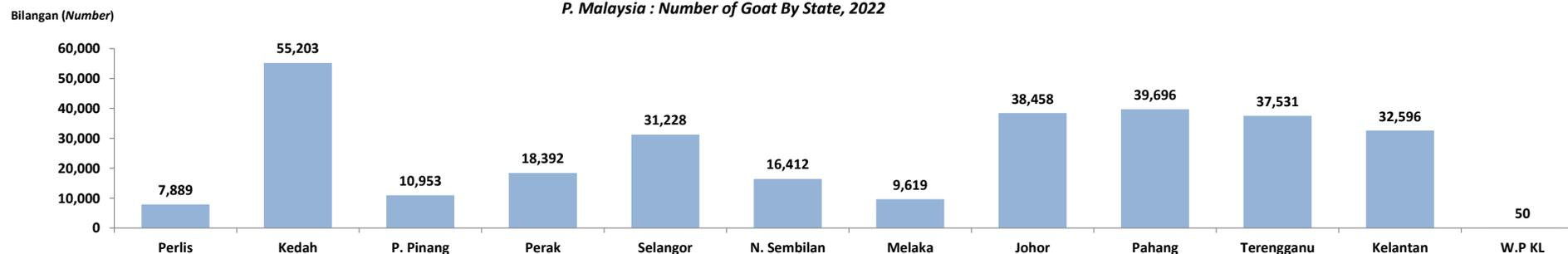
NEGERI State	JANTAN Male				BETINA Female				JUMLAH TERNAKAN KAMBING Total Goat Population			
	< 6 BULAN < 6 months	6-12 BULAN 6-12 months	> 1 TAHUN > 1 years	JUMLAH Total	< 6 BULAN < 6 months	6-12 BULAN 6-12 months	> 1 TAHUN > 1 years	JUMLAH Total	< 6 BULAN < 6 months	6-12 BULAN 6-12 months	> 1 TAHUN > 1 years	JUMLAH Total
	Perlis	593	1,287	1,289	<b>3,169</b>	666	1,416	2,638	<b>4,720</b>	1,259	2,703	3,927
Kedah	5,741	6,125	7,750	<b>19,616</b>	6,324	7,298	21,965	<b>35,587</b>	12,065	13,423	29,715	<b>55,203</b>
P. Pinang	727	972	2,571	<b>4,270</b>	924	1,373	4,386	<b>6,683</b>	1,651	2,345	6,957	<b>10,953</b>
Perak	975	3,461	2,634	<b>7,070</b>	1,209	3,690	6,423	<b>11,322</b>	2,184	7,151	9,057	<b>18,392</b>
Selangor	-	4,379	6,871	<b>11,250</b>	-	4,617	15,361	<b>19,978</b>	-	8,996	22,232	<b>31,228</b>
N. Sembilan	1,941	2,012	1,401	<b>5,354</b>	2,752	3,808	4,498	<b>11,058</b>	4,693	5,820	5,899	<b>16,412</b>
Melaka	977	1,541	1,657	<b>4,175</b>	1,780	1,833	1,831	<b>5,444</b>	2,757	3,374	3,488	<b>9,619</b>
Johor	2,768	3,696	5,332	<b>11,796</b>	3,764	5,969	16,929	<b>26,662</b>	6,532	9,665	22,261	<b>38,458</b>
Pahang	3,425	3,903	5,761	<b>13,089</b>	4,801	7,328	14,478	<b>26,607</b>	8,226	11,231	20,239	<b>39,696</b>
Terengganu	3,049	4,655	5,225	<b>12,929</b>	3,644	6,284	14,674	<b>24,602</b>	6,693	10,939	19,899	<b>37,531</b>
Kelantan	6,990	3,957	3,957	<b>14,904</b>	7,644	5,024	5,024	<b>17,692</b>	14,634	8,981	8,981	<b>32,596</b>
W.P KL	-	-	25	<b>25</b>	-	5	20	<b>25</b>	-	5	45	<b>50</b>
<b>JUMLAH Total</b>	<b>27,186</b>	<b>35,988</b>	<b>49,295</b>	<b>107,647</b>	<b>33,508</b>	<b>48,645</b>	<b>108,227</b>	<b>190,380</b>	<b>60,694</b>	<b>84,633</b>	<b>152,700</b>	<b>298,027</b>

< : kurang daripada (*less than*)

> : lebih daripada (*greater than*)

**S. Malaysia : Bilangan Ternakan Kambing Mengikut Negeri, 2022**

*P. Malaysia : Number of Goat By State, 2022*



**JADUAL 2.9: BILANGAN TERNAKAN BEBIRI MENGIKUT JANTINA DAN UMUR, SEMENANJUNG MALAYSIA, 2022**

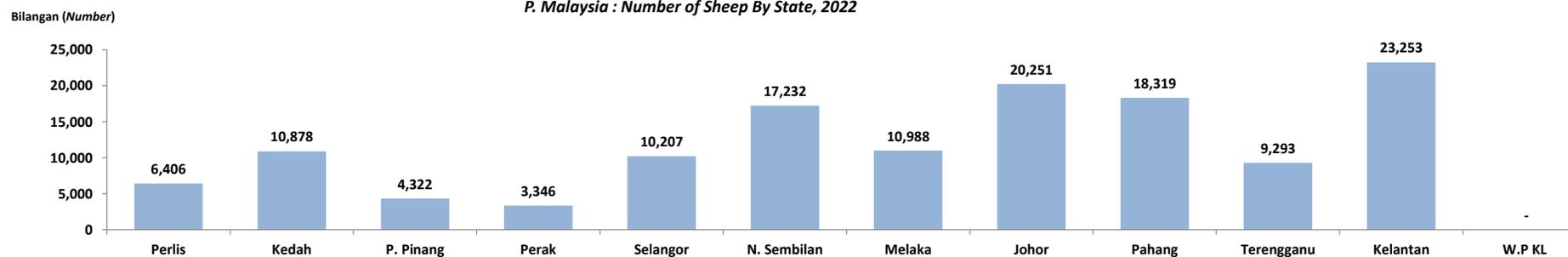
*Table 2.9: Number of Sheep By Sex and Age, Peninsular Malaysia 2022*

NEGERI <i>State</i>	JANTAN <i>Male</i>				BETINA <i>Female</i>				JUMLAH TERNAKAN BEBIRI <i>Total Goat Population</i>			
	< 6 BULAN <i>&lt; 6 months</i>	6-12 BULAN <i>6-12 months</i>	> 1 TAHUN <i>&gt; 1 years</i>	JUMLAH <i>Total</i>	< 6 BULAN <i>&lt; 6 months</i>	6-12 BULAN <i>6-12 months</i>	> 1 TAHUN <i>&gt; 1 years</i>	JUMLAH <i>Total</i>	< 6 BULAN <i>&lt; 6 months</i>	6-12 BULAN <i>6-12 months</i>	> 1 TAHUN <i>&gt; 1 years</i>	JUMLAH <i>Total</i>
	Perlis	1,493	376	267	2,136	1,494	688	2,088	4,270	2,987	1,064	2,355
Kedah	1,210	1,152	1,562	3,924	1,293	1,389	4,272	6,954	2,503	2,541	5,834	10,878
P. Pinang	337	367	968	1,672	364	418	1,868	2,650	701	785	2,836	4,322
Perak	314	314	528	1,156	387	389	1,414	2,190	701	703	1,942	3,346
Selangor	-	1,409	2,176	3,585	-	1,218	5,404	6,622	-	2,627	7,580	10,207
N. Sembilan	2,245	2,171	1,565	5,981	3,089	3,842	4,320	11,251	5,334	6,013	5,885	17,232
Melaka	1,499	1,726	1,566	4,791	1,267	2,609	2,321	6,197	2,766	4,335	3,887	10,988
Johor	1,340	2,203	3,733	7,276	1,741	3,001	8,233	12,975	3,081	5,204	11,966	20,251
Pahang	1,456	1,624	1,490	4,570	1,668	2,723	9,358	13,749	3,124	4,347	10,848	18,319
Terengganu	730	692	854	2,276	976	965	5,076	7,017	1,706	1,657	5,930	9,293
Kelantan	4,276	2,647	2,648	9,571	5,751	3,965	3,966	13,682	10,027	6,612	6,614	23,253
W.P KL	-	-	-	-	-	-	-	-	-	-	-	-
<b>JUMLAH <i>Total</i></b>	<b>14,900</b>	<b>14,681</b>	<b>17,357</b>	<b>46,938</b>	<b>18,030</b>	<b>21,207</b>	<b>48,320</b>	<b>87,557</b>	<b>32,930</b>	<b>35,888</b>	<b>65,677</b>	<b>134,495</b>

< : kurang daripada (less than)

> : lebih daripada (greater than)

**S. Malaysia : Bilangan Ternakan Bebiri Mengikut Negeri, 2022**  
*P. Malaysia : Number of Sheep By State, 2022*



**JADUAL 2.10: BILANGAN TERNAKAN BABI, SEMENANJUNG MALAYSIA, 2022**

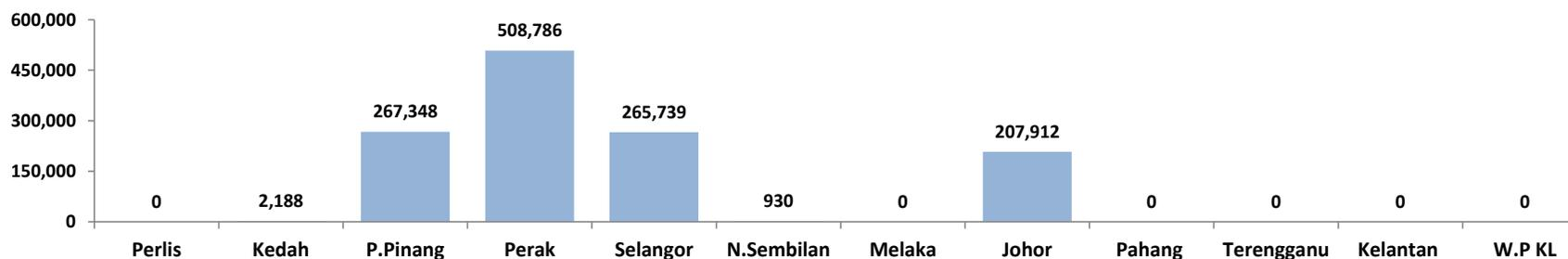
*Table 2.10: Number of Swine, Peninsular Malaysia, 2022*

NEGERI <i>State</i>	Baka <i>Boar</i>	Betina <i>Sow</i>	Lain-lain <i>Others</i>	JUMLAH <i>Total</i>
Perlis	-	-	-	-
Kedah	12	261	1,915	2,188
P.Pinang	740	26,480	240,128	267,348
Perak	1,323	51,538	455,925	508,786
Selangor	358	25,303	240,078	265,739
N.Sembilan	10	180	740	930
Melaka	-	-	-	-
Johor	9,305	107,751	90,856	207,912
Pahang	-	-	-	-
Terengganu	-	-	-	-
Kelantan	-	-	-	-
W.P KL	-	-	-	-
<b>JUMLAH</b> <i>Total</i>	<b>11,748</b>	<b>211,513</b>	<b>1,029,642</b>	<b>1,252,903</b>

**S. Malaysia : Bilangan Ternakan Babi Mengikut Negeri, 2022**

*P. Malaysia : Number of Swine By State, 2022*

Bilangan (Number)



**JADUAL 2.11: BILANGAN AYAM/ITIK MENGIKUT JENIS, SEMENANJUNG MALAYSIA, 2022**

*Table 2.11: Number of Poultry, Peninsular Malaysia, 2022*

NEGERI <i>State</i>	A Y A M <i>Chicken</i>				JUMLAH <i>Total</i>	I T I K <i>Duck</i>				JUMLAH <i>Total</i>
	DAGING <i>Broiler</i>	TELUR <i>Layer</i>	PEMBAIAK <i>Breeder</i>	KAMPUNG <i>Local Fowl</i>		DAGING <i>Broiler</i>	TELUR <i>Layer</i>	PEMBAIAK <i>Breeder</i>	KAMPUNG <i>Local Duck</i>	
Perlis	840,500	-	-	26,801	<b>867,301</b>	6,360	3,959	-	-	<b>10,319</b>
Kedah	16,902,223	2,423,100	2,292,674	2,265,215	<b>23,883,212</b>	210,000	291,500	28,000	-	<b>529,500</b>
P.Pinang	9,496,300	1,312,900	796,000	3,969,337	<b>15,574,537</b>	114,745	52,400	202,200	-	<b>369,345</b>
Perak	27,088,011	11,306,500	1,280,789	2,219,200	<b>41,894,500</b>	5,203,100	1,715,100	145,000	-	<b>7,063,200</b>
Selangor	10,196,533	9,137,755	3,195,290	157,536	<b>22,687,114</b>	5,196	4,239	-	-	<b>9,435</b>
N.Sembilan	17,134,386	5,934,336	3,213,512	75,100	<b>26,357,334</b>	31,040	42,120	-	-	<b>73,160</b>
Melaka	10,905,757	17,884,786	1,512,110	53,850	<b>30,356,503</b>	63,100	3,800	-	-	<b>66,900</b>
Johor	34,404,360	14,412,000	4,366,000	987,701	<b>54,170,061</b>	877,863	48,200	89,000	-	<b>1,015,063</b>
Pahang	11,674,287	1,962,000	350,000	115,007	<b>14,101,294</b>	1,600	7,719	-	-	<b>9,319</b>
Terengganu	3,496,769	-	-	60,056	<b>3,556,825</b>	763	15,118	-	-	<b>15,881</b>
Kelantan	4,635,730	-	100,205	306,065	<b>5,042,000</b>	10,247	41,135	1,330	-	<b>52,712</b>
W.P KL	-	-	-	-	-	-	-	-	-	-
<b>JUMLAH</b> <i>Total</i>	<b>146,774,856</b>	<b>64,373,377</b>	<b>17,106,580</b>	<b>10,235,868</b>	<b>238,490,681</b>	<b>6,524,014</b>	<b>2,225,290</b>	<b>465,530</b>	-	<b>9,214,834</b>

\* Sumber : Jabatan Perkhidmatan Veterinar Negeri

\* Source : States Department of Veterinary Services